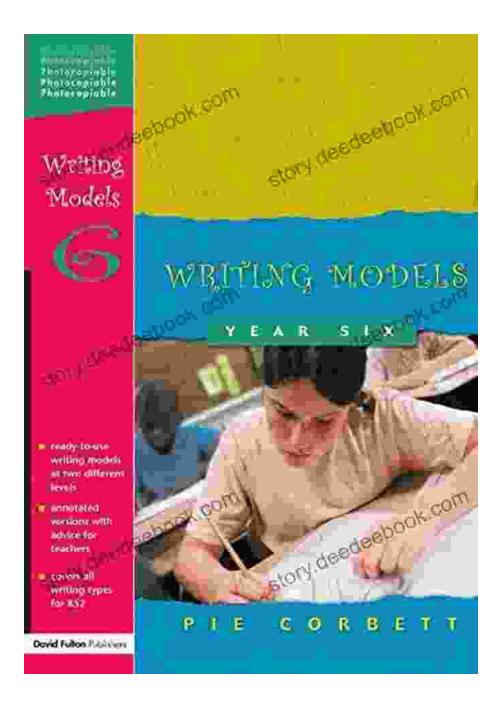
Year Pie Corbett's Inimitable Writing Models: A Comprehensive Guide for Teachers and Students



In the realm of education, the name Year Pie Corbett stands tall as a visionary literacy educator whose groundbreaking writing models have

revolutionized the way students approach the art of writing. This comprehensive article delves into the captivating world of Corbett's writing models, unveiling their profound impact on teaching and learning, and providing educators and students alike with invaluable insights.





Year Pie Corbett: The Master of Language and Literacy

Year Pie Corbett's illustrious career in the field of literacy education has spanned decades. As a renowned author, poet, and educator, Corbett has dedicated his life's work to nurturing young minds and igniting their passion for language and literature. His unwavering belief in the transformative power of writing, coupled with his exceptional pedagogical skills, has earned him widespread recognition and acclaim.

Unveiling the Writing Models

At the heart of Corbett's educational philosophy lies the concept of "writing models." These meticulously crafted pieces of writing, ranging from poems and stories to plays and non-fiction texts, serve as exemplars of excellence, guiding students towards developing their own unique writing styles and voices. Corbett's writing models encompass a vast array of themes, genres, and perspectives, catering to the diverse needs and interests of learners at various levels.

Exploring the Six Key Writing Models

Among Corbett's extensive repertoire of writing models, six stand out as foundational pillars of his pedagogical approach:

1. Shared Writing

This collaborative writing technique involves the teacher and students working together to create a shared piece of writing, fostering a sense of community and collective ownership.

2. Modelled Writing

Through modelled writing, teachers demonstrate the writing process aloud, thinking aloud as they write, providing students with a glimpse into the inner workings of a writer's mind.

3. Guided Writing

Guided writing bridges the gap between modelled and independent writing, offering students scaffolding and support as they navigate the writing process, receiving timely guidance and feedback.

4. Independent Writing

Independent writing empowers students to develop their own ideas and write independently, applying the skills and knowledge they have acquired through the previous models.

5. Writing Workshop

Writing workshops provide a structured environment for students to engage in extended writing projects, receiving ongoing feedback and constructive criticism from peers and teachers.

6. Shared Reading

Shared reading fosters a love of literature and language, exposing students to a wide range of texts and introducing them to different writing styles and techniques.

The Impact of Writing Models on Teaching and Learning

Corbett's writing models have had a profound impact on teaching and learning, transforming the way writing is taught and empowering students to become confident and expressive writers:

1. Enhanced Writing Skills

By studying and emulating the writing models, students develop a keener understanding of language and grammar, expanding their vocabulary and mastering sentence structure.

2. Fostering Creativity

The models provide a springboard for imagination, encouraging students to explore different genres, experiment with language, and develop their unique writing voices.

3. Building Confidence

The structured approach of the writing models provides a sense of safety and support, allowing students to take risks and experiment without fear of failure.

4. Improved Engagement

The engaging and relatable nature of Corbett's models captivates students, making writing an enjoyable and meaningful experience.

5. Encouraging Collaboration

The collaborative aspects of some of the models, such as shared writing and writing workshops, foster a sense of community and encourage students to learn from each other.

Harnessing the Power of Writing Models in the Classroom

To effectively harness the power of writing models in the classroom, teachers are encouraged to:

1. Start with Shared Writing

Begin by introducing students to shared writing to establish a collaborative learning environment.

2. Model the Writing Process

Through modelled writing, teachers demonstrate the thought processes and techniques involved in effective writing.

3. Provide Guided Writing Opportunities

Offer students opportunities for guided writing, providing scaffolding and support as needed.

4. Facilitate Writing Workshops

Create structured writing workshops where students engage in extended writing projects and receive feedback from peers and teachers.

5. Cultivate a Love of Literature


Foster a love of reading and literature through shared reading, exposing students to a diverse range of texts.

Year Pie Corbett's writing models stand as invaluable tools for educators and students alike, inspiring creativity, fostering writing skills, and igniting a passion for language. By embracing these models in the classroom, teachers can empower their students to become confident, expressive, and lifelong writers. The legacy of Year Pie Corbett's writing models will continue to shape and enrich the teaching of writing for generations to come.



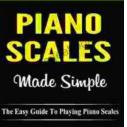
Writing Models	S	Year 3 by Pie Corbett
★★★★★ 4.5 c	οι	ut of 5
Language	;	English
File size	;	1923 KB
Text-to-Speech	:	Enabled
Screen Reader	;	Supported
Enhanced typesetting	:	Enabled
Word Wise	;	Enabled
Print length	:	98 pages





Trekking the Breathtaking Scotland Coast to Coast Trail: A Comprehensive Guide to Britain's Epic Long Distance Trail

Lace up your boots and prepare for an unforgettable adventure as we delve into the captivating world of the Scotland Coast to Coast Trail. This...



The Easy Guide to Playing Piano Scales: Piano Lessons for Beginners to Advanced

Piano scales are an essential part of any pianist's repertoire. They help us to develop our finger dexterity, coordination, and musicality....

